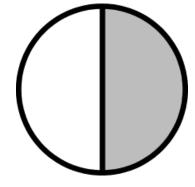
Identify Fractions

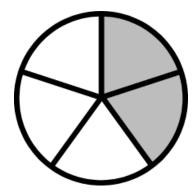
Complete the fraction for the shaded part of each figure.

1.



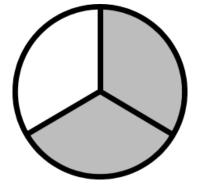
2

2.



2

3.



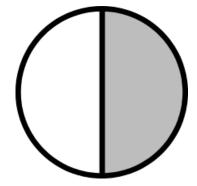
3

Answer Key

Identify Fractions

Complete the fraction for the shaded part of each figure.

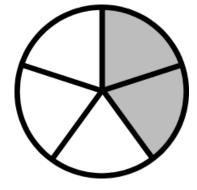
1.



1

2

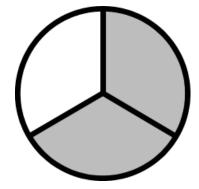
2.



2

5

3.



2

3