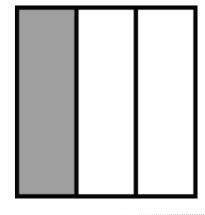
Identify Fractions


Complete the fraction for the shaded part of each figure.

1.




3

2.



4

3.



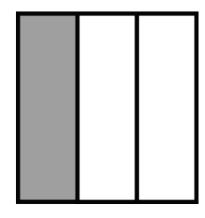
4

Answer Key

Identify Fractions

Complete the fraction for the shaded part of each figure.

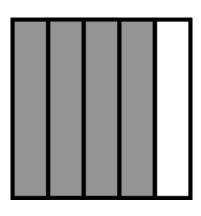
1.



1

3


2.



4

5

3.



1

4